









#### TABLE OF CONTENTS: TEXT

History of The College
Vision
Mission Statement
Facilities and Faculty
Accreditation
Current Members of the Board of Trustees
Officers of the College17
Deans and Associate Deans of the College17
Officers of the Faculty Senate17
Past Chairs and Presidents
Organization Memberships17
Tuition Fees
Federal Student Aid
Federal Trio Programs
State Agency for Career & Technical and Adult Education Programs on Guam
Student Services
Placement Services
Health Services
Other Services
Educational Resources
Center for Civic Engagement
On-Campus Technology & Facilities
Programs of Study 19
Employee Recognition Awards
Admissions Information
Glossary of Terms & Acronyms20

### AIE Disclaimer

The data presented in this Fact Book was gathered from numerous administrative departments and the college's data information access software, known as the Operational Data Store (ODS) within the Banner System. The GCC Fact Book is an attempt to present a comprehensive profile of the entire college. Given the purpose of this publication, the Guam Community College Fact Book represents the best information available at this time.

#### **TABLE OF CONTENTS: TABLES & CHARTS**

Post Secondary Enrollment: By Gender	
Post Secondary Enrollment: By Ethnicity*	
Associate Degrees: School of Trades and Professional Services*	4
Associate Degrees: School of Technology and Student Services*	4
Certificate Programs: School of Trades and Professional Services*	5
Certificate Programs: School of Technology and Student Services*	5
Post Secondary Enrollment: By Program*	6
Post Secondary Enrollment: By School*	6
Post Secondary Enrollment: Other Programs*	6
Post Secondary Enrollment: Competers: By Program*	7
Post Secondary Enrollment: Competers By Award*	7
Four Year Retention Rate	
UOG Transfers*	
UOG Transfers-New	
Post Secondary Enrollment: By Ethnic Group	9
Apprenticeship: Enrollment*	10
Apprenticeship: By Program Sponsors	
Adult Education: Enrollment*	10
Student Placement Test: Math*	
Student Placement Test: English*	11
Secondary Enrollment: George Washington High School	12
Secondary Enrollment: John F. Kennedy High School	12
Secondary Enrollment: Simon Sanchez High School	
Secondary Enrollment: Southern High School	12
Secondary Enrollment: GPSS Totals*	12
Secondary Enrollment: By Program*	13
GCC Secondary Faculty & Counselors*	
Total Impact: Post Secondary Enrollment	
Total Impact: Secondary Enrollment	
Total Impact: Enrollment*	
Employees: By Gender	
Employees: By Age	15
Employees: By Years of Service	
Employees: By Faculty*	
Financials: FY 2007 Revenue	
Financials: FY 2007 Expenditures	
Financials: FY 2007 Federal Grants	
Financials: FY 2007 Financial Aid	16
*with accompanying chart.	

#### **HISTORY OF THE COLLEGE**

Guam Community College is a multi-faceted public vocational educational institution, created by Public Law 14-77 in 1977 to strengthen and consolidate vocational education on Guam. The College operates secondary and postsecondary vocational programs, adult and continuing education, community education, and short-term specialized training.

These programs are delivered both on and off-campus, in satellite programs and on site at businesses as needed. The College also serves as the State Board of Control for vocational education under the United States Vocational Education Act of 1946, 1963, and subsequent amendments. The College offers over 50 courses of study, which are job related, and prepares students for transfer to four-year colleges and universities with advanced standing in professional and technical degree programs. The College offers a variety of community service and special programs to prepare students for college experiences including English as a Second Language, Adult Basic Education, General Education Development (GED) preparation and testing, and an Adult High School Diploma program.

#### VISION

Guam Community College will be the leader in bringing together government agencies, business and industry, community interest groups, and education and training entities to help develop a technically competent work force of the quality and depth required to attract the necessary elements to finance and create a more diversified economy. Students, employers, and government leaders will look to GCC's excellent faculty, staff, and administrators for technologically current training and for answers to questions about employability, new technology, assessing outcomes, and effective planning. GCC will be a model to other colleges and agencies by demonstrating integrity, honesty, and openness. The college will form effective partnerships with industry and government. It will be a champion for finding responsible funding from reliable sources to meet its obligation of public trust.

#### **MISSION STATEMENT - BOARD OF TRUSTEES POLICY 100**

Guam Community College is a public, open access secondary and postsecondary institution. We serve the diverse communities of Guam as a

regional focal point for Micronesia within the Asia-Pacific Rim. We provide education and vocational training that is premised on lifelong learning. GCC is committed to providing quality-learning opportunities in occupational, vocational-technical, technological, academic, and continuing education reflective of our community and industry needs. (Adopted February 9, 2005 – Resolution 3-2005, Policy last reviewed: January 25, 2007)

#### FACILITIES AND FACULTY

The College is located in Mangilao on a 22-acre site. Standard classroom facilities are housed in permanent concrete buildings. Metal buildings are used primarily for vocational shop facilities. Additionally, GCC has a concrete building on the John F. Kennedy High School (JFK) campus which houses four of GCC's secondary programs offered at the school.

The GCC Foundation Building houses the library on its second floor. Instructional classrooms occupy the first floor. Shop spaces are provided for Auto Mechanics, Auto Body, Construction Trades, Welding, and Air Conditioning and Refrigeration. Special laboratories are used for instruction in the Allied Health, Computer Science, Office Technology, Networking Systems Technology, Visual Communications, and the Hospitality/Tourism programs.

The College faculty are well qualified by their education and experience to offer courses, which achieve the objectives of the College. During the Fall 2007semester, the faculty numbered 100 full-time instructors and 59 true adjunct instructors. Faculty credentials are found at the back of the 2008 - 2010 student catalog.

#### ACCREDITATION

Guam Community College is a member of the American Association of Community and Junior Colleges, the Pacific Post-Secondary Education Council and the Western Association of Schools and Colleges. Guam Community College has been continuously accredited since 1979 by the Accrediting Commission for Community and Junior Colleges (ACCJC), Western Association of Schools and Colleges. Documents describing the accreditation of the College may be examined at the AVP's office; you may contact the Registrar for further information or to make arrangements to examine the accreditation documents.


FALL 2007 UNDUPLICATED STUDENTS

#### **BY GENDER**

Gender	Female	Male	Unknown	Grand Total
Enrollment	1056	744	6	1806

#### **BY ETHNICITY**

Ethnic Groups	Count
Am. Indian or Alaskan Native	1
Asian Indian	5
Asian or Pacific Islander	10
Black Non-Hispanic	19
Chamorro	802
Chinese	15
Chuukese	139
Filipino	564
Hispanic	14
Japanese	26
Korean	26
Kosraean	3
Marshallese	1
Micronesian	1
Other	34
Palauan	39
Pohnpeian	14
Vietnamese	1
White Non-Hispanic	58
Yapese	34
Grand Total	1806
Source: GCC ODS Reports	

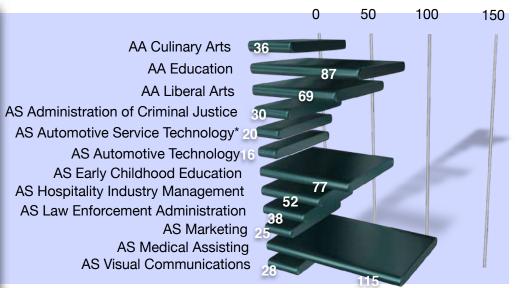


GCC Fact Book 2008

**ASSOCIATE DEGREE PROGRAMS** 

#### SCHOOL OF TRADES AND PROFESSIONAL SERVICES (TPS)

	Total	%
AA Culinary Arts	36	6%
AA Education	87	15%
AA Liberal Arts	69	12%
AS Administration of Criminal Justice	30	5%
AS Automotive Service Technology*	20	3%
AS Automotive Technology	16	3%
AS Early Childhood Education	77	13%
AS Hospitality Industry Management	52	9%
AS Law Enforcement Administration	38	6%
AS Marketing	25	4%
AS Medical Assisting	115	19%
AS Visual Communications	28	5%
TPS Associate Total	593	

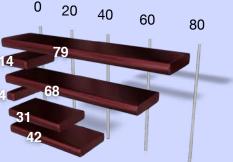


\* In Fall 2006, AS Automotive Technology was revised and incoming students were declared under this new program name.

#### SCHOOL OF TECHNOLOGY AND STUDENT SERVICES (TSS)

	Total	%
AS Accounting	79	33%
AS Computer Networking	14	6%
AS Computer Science	68	29%
AS Electronic Networking	4	2%
AS Office Technology	31	13%
AS Supervision & Management	42	18%
TSS Associate Total	238	





Source: GCC ODS Reports; numbers are based on Fall 2007 unduplicated enrollment.

**CERTIFICATE PROGRAMS** 

#### SCHOOL OF TRADES AND PROFESSIONAL SERVICES (TPS)

	Total	%
CERT AST-General Service Technology*	7	6%
CERT AST-Master Service Technology*	4	4%
CERT Automotive Technology	13	11%
CERT Criminal Justice	28	25%
CERT Early Childhood Education	4	4%
CERT Education	5	4%
CERT Marketing	1	1%
CERT Medical Assisting	20	18%
CERT Practical Nursing	22	19%
CERT System Tech - A+ Cert	10	9%
TPS Certificate Total	114	

CERT AST-General Service Technology\* CERT AST-Master Service Technology\* **CERT** Automotive Technology 13 **CERT** Criminal Justice **CERT Early Childhood Education CERT Education CERT Marketing CERT Medical Assisting CERT Practical Nursing** CERT System Tech - A+ Cert

0

10

20

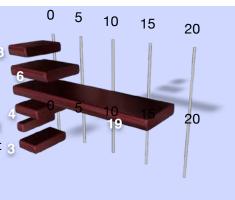
30

\* In Fall 2006, CERT Automotive Technology was revised and incoming students were declared under this new program name.

#### SCHOOL OF TECHNOLOGY AND STUDENT SERVICES (TSS)

	Total	%
CERT Accounting	3	8%
CERT Computer Science	6	17%
CERT Cosmetology	19	53%
CERT Office Technology	4	11%
CERT Sign Language Interpreting	1	3%
CERT Supervision & Management	3	8%
TSS Certificate Total	36	

CERT Accounting **CERT** Computer Science CERT Cosmetology **CERT Office Technology CERT Sign Language Interpreting** CERT Supervision Ra Managetinent **CERT** Computer Science



Source: GCC ODS Reports; numbers are based on Fall 2007 unduplicated enrollment.

CERT Office Technology

**CERT Sign Language Interpreting** 

#### **BY PROGRAM**

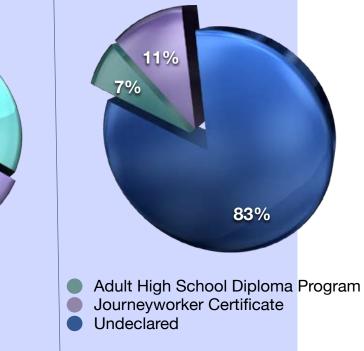
	Headcount	%
Associate Programs	831	46%
Certificate Programs	150	8%
Other Programs	825	46%
Total	1806	

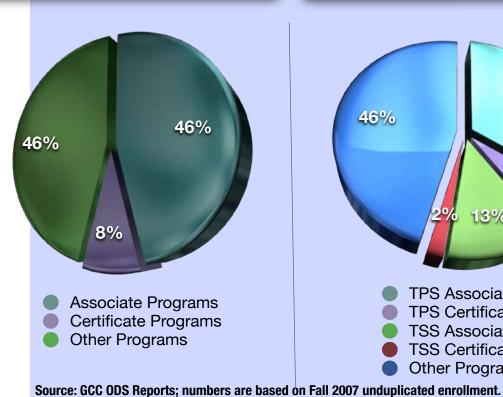
#### **BY SCHOOL**

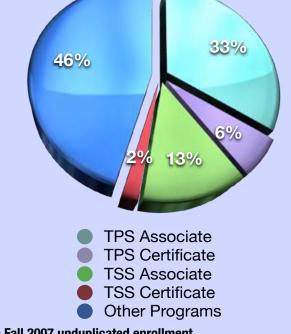
	Headcount	%
TPS Associate	593	33%
TPS Certificate	114	6%
TSS Associate	238	13%
TSS Certificate	36	2%
Other Programs	825	46%
Total	1806	

#### **OTHER PROGRAMS**

	Headcount	%
Adult High School Diploma Program	55	7%
Journeyworker Certificate	88	11%
Undeclared	682	83%
Total	825	



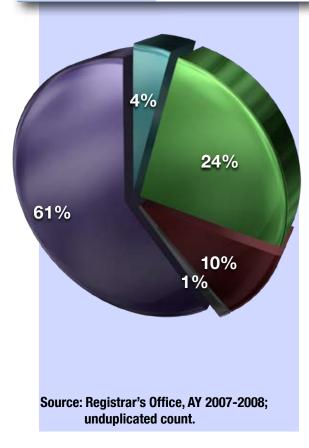




### **POST SECONDARY COMPLETERS**

#### **BY AWARD**

	Total	%
AA Degree	12	4%
AS Degree	71	24%
Certificates	30	10%
Apprenticeship	4	1%
Adult Education	183	61%
Total	300	




#### **BY PROGRAM**

Program	Count
AA Culinary Arts	2
AA Education	6
AA Liberal Arts	4
AS Accounting	10
AS Automotive Technology	1
AS Computer Science	6
AS Criminal Justice	10
AS Culinary Arts	2
AS Early Childhood Education	9
AS Electronics Networking	1
AS Hospitality Industry Management	6
AS Medical Assisting	12
AS Office Technology	1
AS Supervision & Management	11
AS Travel Agency Management	2
SubTotal	83


CERT Accounting	3
CERT Computer Science	2
CERT Criminal Justice	6
CERT Early Childhood Education	1
CERT Medical Assisting	3
CERT Practical Nursing	15
SubTotal	30
Apprenticeship	4
SubTotal	4
	_
Adult High School Diploma	12
GED	171
SubTotal	183
	_
Owen d Tabal	200
Grand Total	300





0

15



# **POST SECONDARY RETENTION & TRANSFERS**

#### GCC 4-YEAR RETENTION RATE (FALL COHORT - FULL-TIME & PART-TIME)

	2004-05	2005-06	2006-07	2007-08
Full-time	53%	40%	54%	24%
Part-time	43%	36%	<b>24</b> %	40%

Data Source: The Integrated Post Secondary Education Data System (IPEDS) was used for AY 2004-05, 2005-06 and 2006-07. ODS was used for AY 2007-08. Transition to the ODS information system occurred in June 2007.

The full-time retention rate is the percent of the full-time cohort from the prior year minus exclusions from the full-time cohort, that enrolled at the institution as either full- or part-time in the current year.

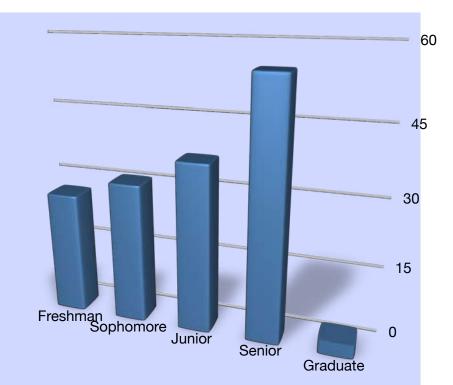
The part-time retention rate is the percent of the part-time cohort from the prior year minus exclusions from the full-time cohort, that enrolled at the institution as either full- or part-time in the current year.

#### GCC STUDENTS WHO TRANSFERRED TO THE UNIVERSITY OF GUAM (UOG) IN SPRING 2008

#### OF THE 153 TRANSFER STUDENTS, 23 WERE NEW STUDENTS TO UOG.

	Headcount
Freshman	27
Sophomore	31
Junior	37
Senior	55
Graduate	3
Total	153

	Headcount
Freshman	12
Sophomore	6
Junior	4
Senior	1
Graduate	0
Total	23



#### GCC STUDENTS WHO TRANSFERRED TO THE UNIVERSITY OF GUAM (UOG) IN SPRING 2008

Data Source: UOG President's Update to PPEC (March 24, 2008); UOG Registrar's Office

GCC Fact Book 2008

**TOP PROGRAMS BY ETHNIC GROUP-FALL 2007** 

Black Non-Hispanic	
Total Student Count	19
Undeclared Undergraduate	6
AS Supervision & Management	2
Eleven (11) Different Programs	1
Chamorro	
Total Student Count	802
Undeclared Undergraduate	279
Journey Worker Certificate	70
AS Early Childhood Education	46
Chinese	
Total Student Count	15
Undeclared Undergraduate	7
Eight (8) Different Programs	1
Chuukese	
Total Student Count	139
Undeclared Undergraduate	45
AA Education	26
AS Computer Science	10
Filipino	
Total Student Count	565
Undeclared Undergraduate	230
AS Medical Assisting	68
AS Accounting	31

Hispanic	
Total Student Count	14
Undeclared Undergraduate	6
AA Liberal Arts	2
Adult High School	2
Japanese	
Total Student Count	26
Undeclared Undergraduate	9

**AS Travel & Tour Management** 

**AS Medical Assisting** 

#### Korean

Total Student Count	26
Undeclared Undergraduate	10
AS Travel & Tour Management	3
AS Visual Communications	2

#### Kosraean

Total Student Count	
AS Accounting	
AS General Hospitality	
CERT Criminal Justice	

#### Other Asian or Pacific Islander 0 4 -----

Total Student Count	44
Undeclared Undergraduate	16
AS Early Childhood	5
Journey Worker Certificate	3

Source: GCC ODS Reports; numbers based on Fall 2007 unduplicated enrollment

#### Palauan

Total Student Count	39
Undeclared Undergraduate	17
AS Criminal Justice	2
AS Supervision & Management	2
AS Computer Science	2
Journey Worker Certificate	2

#### **Pohnpeian**

4

3

Total Student Count	14
Undeclared Undergraduate	6
AA Education	2
Six (6) Different Programs	1

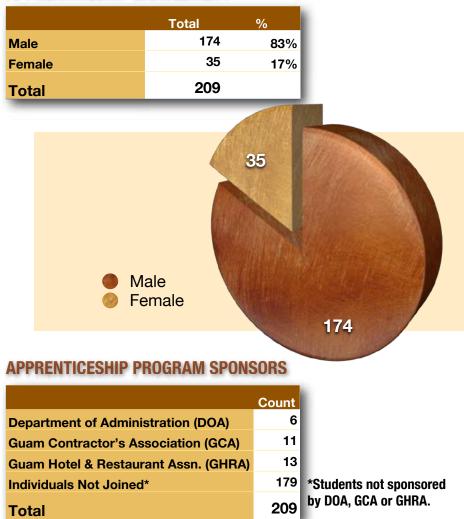
#### White Non-Hispanic

Total Student Count	58
Undeclared Undergraduate	34
AA Liberal Arts	6
AS Computer Science	2

Yapese	
Total Student Count	34
Undeclared Undergraduate	10
AS Computer Science	7
AS Medical Assisting	5

### **APPRENTICESHIP AND ADULT EDUCATION ENROLLMENT**

#### **APPRENTICESHIP ENROLLMENT**



Source: GCC Apprenticeship Office, June 2008. Numbers are based on Fall 2007 unduplicated enrollment.


#### **ADULT EDUCATION**

ABE

ASE

			Program
	Served	Completers	Success %
ABE	591	171	<b>29</b> %
ASE	306	12	4%
Sub-total	897	183	20%
English As A Second Language (ESL)*	80		
Total Served	977	183	

\*ESL is offered through the Adult Education Office, but courses fall under the English Language Institute.



Source: AE/GED Office, June 2008; data period: July 07 - June 08 Numbers are based on Fall 2007 unduplicated enrollment.

### **STUDENT PLACEMENT TEST**

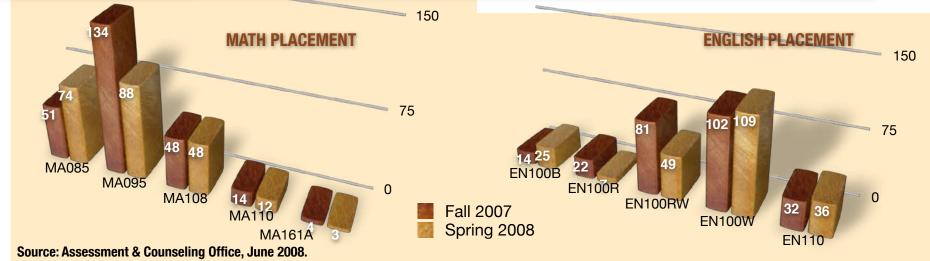
#### MATH AND ENGLISH PLACEMENT

Placement tests are administered using COMPASS<sup>®</sup>, a computeradaptive college placement program that uses test results to quickly evaluate incoming students' skill levels in the areas of Reading, Writing Skills, Writing Essay, and Math.

#### MATH PLACEMENT MA095 **MA085 MA108 MA110 MA161A** Total College Algebra/ **Fundamentals of** College Introduction To Finite College Algebra Mathematics Technical Mathematics **Mathematics** Mathematics 51 134 48 14 4 251 Fall 2007 74 88 48 12 3 225 Spring 2008 222 125 96 26 7 476 Total

#### **ENGLISH PLACEMENT**

	EN100B Fundamentals Of English-Basic	EN100R Fundamentals of English-Reading	EN100RW Fundamentals of English- Reading & Writing	EN100W Fundamentals of English-Writing	EN110 Freshman English	Total
Fall 2007	14	22	81	102	32	251
Spring 2008	25	7	49	109	36	226
Total	39	29	130	211	68	477



Students taking the placement test may choose to take math or English only or they may take both.

## **SECONDARY STUDENT ENROLLMENT**

#### GUAM PUBLIC SCHOOL SYSTEM (GPSS) SATELLITE AY 2007-2008

#### **GEORGE WASHINGTON HIGH SCHOOL (GWHS)**

	Received Headcount Certificate	
Allied Health	51	14
Automotive	162	19
Carpentry/CAD	92	38
Electronics	74	7
Marketing	45	8
Tourism	167	37
Visual Communications	70	6
Total	661	129

#### JOHN F. KENNEDY HIGH SCHOOL (JFKHS)

	Headcount	Received Certificate
Allied Health	53	12
Automotive	59	11
Carpentry	58	18
Electronics	106	12
Marketing	53	3
Tourism	174	38
Total	503	94

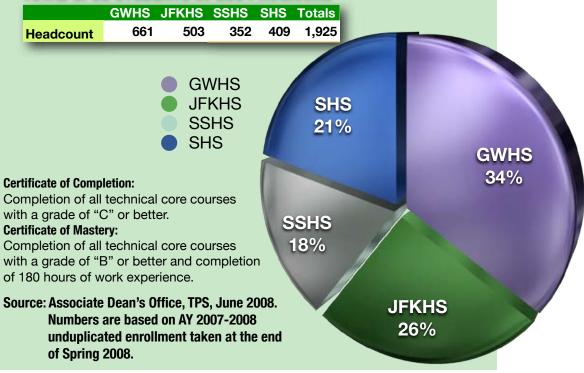
#### **SIMON SANCHEZ HIGH SCHOOL (SSHS)**

	Headcount	Received Certificate
Allied Health	64	10
Electronics	77	15
Marketing	55	0
Tourism	156	30
Total	352	55

#### **SOUTHERN HIGH SCHOOL (SHS)**

	Headcount	Received Certificate
Allied Health	47	7
Automotive	140	14
Carpentry	43	4
Electronics	60	8
Marketing	39	10
Tourism	80	29
Total	409	72

#### **TOTAL GPSS STUDENTS IN GCC PROGRAMS**

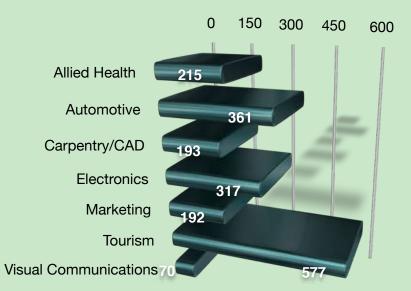


# **SECONDARY STUDENT, FACULTY & COUNSELORS**

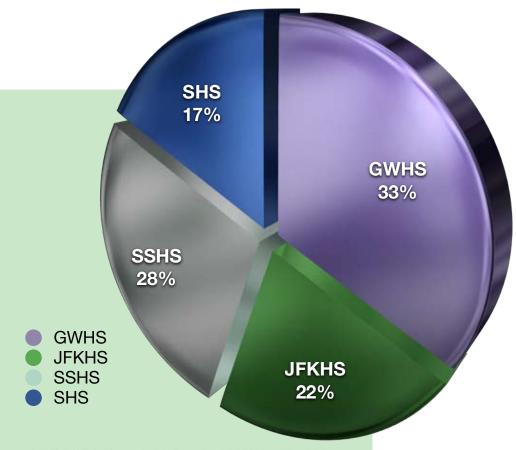
GUAM PUBLIC SCHOOL SYSTEM (GPSS) SATELLITE AY 2007-2008

#### **TOTAL GPSS STUDENTS IN GCC PROGRAMS**

	Headcount	Received Certificate
Allied Health	215	43
Automotive	361	44
Carpentry/CAD	193	60
Electronics	317	42
Marketing	192	21
Tourism	577	134
Visual Communications	70	6
Total	1925	350



GCC Fact Book 2008



#### **GCC SECONDARY FACULTY & COUNSELORS**

	GWHS	JFKHS	SSHS	SHS	Total
Faculty	11	7	9	5	32
Counselors	1	1	1	1	4
Total	12	8	10	6	36

### **TOTAL IMPACT - ENROLLMENT**

**UNDUPLICATED POST SECONDARY & SECONDARY** 

#### **POST SECONDARY-END OF FALL 2007**

	Headcount
Associate Programs	831
Certificate Programs	150
Other Programs	825
Total	1806

#### **SECONDARY-END OF AY2007-08**

	Headcount
George Washington HS	661
John F Kennedy HS	503
Simon Sanchez HS	352
Southern HS	409
Total	1925

### Post Secondary 1,806

#### **TOTAL ENROLLMENT**

	Headcount
Post Secondary	1,806
Secondary	1,925
Total	3,731

# **TOTAL: 3,731**

#### GCC Fact Book 2008

Secondary

1,925

### **EMPLOYEES**

A LOOK AT GCC'S EMPLOYEES

#### **GENDER (FULL-TIME EMPLOYEES)**

	Male	%	Female	%	Total	%
Staff	28	33%	56	67%	84	39%
Administrators	12	35%	22	<b>65</b> %	34	16%
Faculty	47	47%	53	53%	100	46%
Total	87	<b>40</b> %	131	60%	218	

#### AGE (FULL-TIME EMPLOYEES)

	21-25	26-30	31-35	36-40	41-50	50+	Total
Staff	5	4	8	20	29	18	84
Administrators	0	0	2	4	13	15	34
Faculty	0	2	7	14	48	29	100
Total	5	6	17	38	90	62	218


#### YEARS OF SERVICE (FULL-TIME EMPLOYEES)

	0-5	6-10	11-15	16-20	21-25	26+	Total
Staff	41	10	8	14	4	7	84
Administrators	15	9	0	9	0	1	34
Faculty	40	18	12	24	5	1	100
Total	96	37	20	47	9	9	218

Source: GCC Human Resources Office, June 2008. Numbers are as of December 2007.

#### FACULTY (FULL-TIME & ADJUNCT)

	Count	%
Adjunct	59	37%
Asst. Instructor	18	11%
Instructor	34	21%
Asst. Professor	45	28%
Professor	3	2%
Total	159	



### **FINANCIALS**

#### FY 2007 REVENUES

	Amount	%
Tuition And Fees	\$ 3,105,694	13%
GovGuam Appropriations	\$ 14,142,196	60%
Federal Grants & Contracts	\$ 4,428,737	19%
GovGuam Grants & Contracts/Agency	\$ 485,458	2%
Sales & Services of Auxiliary Enterprises	\$ 610,270	3%
Contracted Educational Services	\$ 595,279	3%
Other Sources	\$ 384,484	2%
Total	\$ 23,752,118	

Source: Business & Finance Office, June 2008.

#### **FY 2007 EXPENDITURES**

		Amount	%
Instruction	\$	8,266,302	33%
Planning	\$	957,201	4%
Academic Support	\$	1,296,771	5%
Student Services	\$	2,880,857	12%
<b>Operation &amp; Plant Maintenance</b>	\$	1,716,858	7%
Institutional Support	\$	5,740,567	23%
Scholarship & Fellowship	\$	2,973,429	12%
Bad Debt	\$	290	0%
Depreciation Expense	\$	938,341	4%
Total	\$	24,770,616	
	_		_

Source: Business & Finance Office, June 2008.

#### **FY 2007 FEDERAL GRANTS**

Grantor Agency	Federal Project Title	Amount	%
U.S. DOE	Adult Basic Education	\$ 479,719	10%
U.S. DOE	Supplemental Education Opportunity Grant	\$ 56,747	1%
U.S. DOE	Higher Education Institution Aid	\$ 176,500	4%
U.S. DOE	Federal Work Study Program	\$ 75,030	2%
U.S. DOE	TRIO Student Support Services Program	\$ 231,019	5%
U.S. DOE	Vocational Education Basic Grant	\$ 381,156	8%
U.S. DOE	Federal Pell Grant Program	\$ 2,705,128	56%
U.S. DOE	Vocational Education-OEIS Grant	\$ 20,342	0%
U.S. DOE	Talent Search	\$ 173,231	4%
U.S. DOE	Academic Competitive Grants	\$ 3,750	0%
GPSS	GPSS Consolidated Grants	\$ 242,849	5%
GovGuam	ES&P Development of the Territories	\$ 184,824	4%
GovGuam	Hazard Mitigation Grant	\$ 126,113	3%
Total		\$ 4,856,408	

Source: Business & Finance Office, June 2008.

#### FY 2007-2008 FINANCIAL AID NUMBER OF RECIPIENTS: 1102

Fund Source	Amount	%
Supplemental Education Opportunity Grant	\$ 51,900	2%
Federal Work Study Program	\$ 73,681	3%
Federal Pell Grant Program	\$ 2,705,128	95%
Scholarships	\$ 20,650	1%
Total	\$ 2,851,359	
Source: Financial Aid Office, June 2008.		

#### **CURRENT MEMBERS OF THE BOARD OF TRUSTEES**

Gina Y. Ramos, Chairperson Maria D. Garcia, Vice Chairperson Deborah C. Belanger Eduardo R. Ilao Charlene K. Flores, Secretary & Student Member Barry Mead, Faculty Advisory Member Kenneth Bautista, Support Staff Advisory Member Mary A. Y. Okada, Chief Executive Officer & President

#### **OFFICERS OF THE COLLEGE**

Mary A. Y. Okada, President R. Ray D. Somera, Ph.D., Vice President, Academic Affairs John C. Camacho, Vice President, Administrative Services Carmen Kwek Santos, C.P.A., Vice President, Business and Finance

#### DEANS AND ASSOCIATE DEANS OF THE COLLEGE

Reilly A. Ridgell, Dean, Trades and Professional Services (TPS) Michelle M. Santos, Ed.D., Dean, Technology and Student Services (TSS) Geraldine S. James, Associate Dean, Trades and Professional Services (TPS) Kelly R. Sukola, Associate Dean, Continuing Education Esther Yanger, Associate Dean, Technology and Student Services (TSS) Marsha A. Postrozny, Ed.D., Adjunct Associate Dean

#### OFFICERS OF THE FACULTY SENATE, AY2008-2009

Jose U. Munoz, President Clare Camacho, President-Elect John Armstrong, Past-President Gary Hartz, Member-at-Large Mike Setzer II, Student Learning Excellence, Oversight Chair Gil Yanger, Faculty Excellence, Oversight Chair Pilar Pangelinan, Institutional Excellence, Oversight Chair

#### PAST CHAIRS AND PRESIDENTS

#### **Past Chairs**

Adolpho P. Sgambelluri November 2004—December 2006 Gregory D. Perez December 1999—March 2004 Atanacio T. Diaz December 1997—December 1999 Iose T. Munoz October 1996—December 1997 Richard G. Tennessen May 1992-October 1996 John C. Salas February 1987—May 1992 Antonio Yamashita February 1985—February 1987 Charles Spero March 1983-February 1985 November 1977—March 1983 Iuan Tenorio

#### **Past Presidents**

Dr. Herominiano delos Santos	June 2000—June 2007 (President)
John T. Cruz	November 1988—June 2000 (President)
John T. Cruz	June 1988—October 1988 (Acting President)
Jose Ramos	January 1988—May 1988 (President)
Frank A. Rivera	October 1987—December 1987 (Interim President)
Peter R. Nelson	December 1983—September 1987 (President)
Dr. Stanley B. Malkin	February 1983—December 1983 (President)
Dr. John C. Salas	January 1978—January 1983 (Provost)
	Junuar / 1970 Junuar / 1900 (1107000)

#### **ORGANIZATION MEMBERSHIPS**

American Association of Community and Junior Colleges/Western Association of Schools and Colleges (ACCJC/WASC) Association of Community College Trustees (ACCT) Asian Pacific Association of Fiduciary Studies (APAFS) Guam Hotel and Restaurant Association (GHRA) Guam Visitors Bureau (GVB) Guam Workforce Investment Board (GWIB) Micronesian Chefs' Association (MCA) National Association of College and University Business Officers (NACUBO) Pacific Asia Travel Association (PATA), Micronesia Chapter Pacific Post Secondary Education Council (PPEC) Society of Human Resources Management (SHRM)

#### **TUITION FEES (EFFECTIVE FALL 2008)**

	Resident	Non-resident	Foreigner
Tuition/Semester Hour	\$110.00	\$135.00	\$160.00
Registration Fee	\$20.00	\$20.00	\$20.00
Student I.D. Card	\$7.00	\$7.00	\$7.00
Library Fee	\$13.00	\$13.00	\$13.00
Student Activity Fee	\$13.00	\$13.00	\$13.00
Health Fee	\$13.00	\$13.00	\$13.00
Student Parking Fee	\$13.00	\$13.00	\$13.00
Technology Fee	\$67.00	\$67.00	\$67.00

#### FEDERAL STUDENT AID

PELL Grant • Federal Work Study •

Supplemental Education Opportunity Grant

#### FEDERAL TRIO PROGRAMS

Project Aim • GCC Veterans Upward Bound Program

### STATE AGENCY FOR CAREER & TECHNICAL AND ADULT EDUCATION PROGRAMS ON GUAM

#### **STUDENT SERVICES**

Career Guidance & Counseling Services • Pre-Enrollment Counseling English & Mathematics Placement Test • Advisement Career Information & Guidance • Student Rights Advocacy Personal/Social Counseling Services • Tutorial Services

#### PLACEMENT SERVICES HEALTH SERVICES

#### **OTHER SERVICES**

Student Parking • Food Service • Bookstore • Student I.D. Cards Center for Student Involvement • Leadership Development Student Governance • Student Organizations

#### EDUCATIONAL RESOURCES

Learning Resources Center/Library Services Educational Services (Accommodative Services for Students with Disabilities)

#### **CENTER FOR CIVIC ENGAGEMENT**

#### **ON-CAMPUS TECHNOLOGY & FACILITIES**

**Technology** Center

One Cisco Networking Systems Lab One CAT-5/Fiber Optics Lab One Electronics Networking Systems Lab One PC Repair Lab Two Industry Certification Labs Three Graphics/Web/Video Labs One Video/Photography Studio One Prometric/Pan Testing Lab (16 computers) Three Lecture Hall/Presentation Rooms A Building Three Classroom Computer Labs One Classroom Computer mini-lab C Building Two Portable Classroom Computer labs One Classroom Computer Lab Two Classroom Computer mini-labs D Building Six Classroom Computer labs Two Open Computer labs F Building Two mini computer labs One Language Lab Library (F Building) One Open Computer lab EBSCO Database - 7,000+ periodicals Dynix Horizon Info Portal Photocopy & Printing (24/7 on-line library catalog) **Other Facilities** Cosmetology Lab (Building 100) Culinary Arts Kitchen Lab (Building 400) Trades & Industry Park (Building 500, 600 & 900)

#### **PROGRAMS OF STUDY**

Associate in Science Accounting Automotive Service Technology Computer Networking Computer Science Criminal Justice Early Childhood Education Emergency Management Hospitality Industry Management Marketing Medical Assisting Office Technology Supervision & Management Visual Communications

#### Associate in Arts

Culinary Arts Education Liberal Arts

#### Certificate

Automotive Service Technology Computer Science Cosmetology Criminal Justice Early Childhood Education Education Emergency Management Fire Science Technology Medical Assisting Office Technology Practical Nursing Sign Language Interpreting Supervision & Management Systems Technology

#### General Education Development

Adult High School Contracting Education Services

#### Apprenticeship

Air-Conditioning & Refrigeration Mechanic Auto Body Repairer Auto Mechanic Carpenter **Construction Equipment Mechanic** Cook Diesel Mechanic Early Childhood Associate Electrician Electric Meter Repairer Electrician, Substation Electronic Technician **Inspector Building** Instrument Technician Lineman Machinist Maintenance Building Repairer Maintenance Mechanic Marine Machinery Mechanic Office Manager/Administrative Services **Operating Engineer** Pipefitter Plumber Power Plant Operator **Pump Servicer Relay** Technician Rigger Sheetmetal Worker Shipfitter Truck Driver, Heavy Wastewater Treatment Plant Operator Welder

#### GCC Career and Technical Education Programs in GPSS High Schools

Allied Health Autobody Automotive Service Carpentry/AutoCAD Electronics Marketing Tourism (Lodging Management Program) Tourism (ProStart) Visual Communications

#### **EMPLOYEE RECOGNITION AWARDS**

#### Administrator of the Year

Barbara Leon Guerrero, 2008 Dr. Rene Ray D. Somera, 2007 Lolita C. Reyes, 2006 Dr. Virginia C. Tudela, 2005

#### Supervisor of the Year

Johanna L. Camacho, 2008 Juanita I. Sgambelluri, 2007 Elizabeth J. Aquino, 2006 Marie A. Garrido, 2005 *Faculty Excellence Award* Barry L. Mead, 2008 John M. Armstrong, 2007 Marsha Postrozny, 2006 Clare L. Camacho, 2005

#### Employee of the Year

Josephine T. Rojas, 2008 Steve S. Cheipot, 2007 Elizabeth J Duenas, 2006 Rosita J. Quitugua, 2005

#### **ADMISSIONS INFORMATION**

Office of Admissions, Guam Community College P.O. Box 23069 GMF, Barrigada, Guam 96921 Telephone: (671) 735-5531-4, Fax: (671) 734-5238 Web site: www.guamcc.edu



#### **GLOSSARY OF TERMS & ACRONYMS**

**AA** Associate in Arts

**ABE** Adult Basic Education

Adjunct Part-time faculty

**AS** Associate in Science

**ASE** Adult Secondary Education (Adult High School)

**AY** Academic Year (Fall and Spring semesters)

**CERT** Certificate

**Completer** A student who receives a degree, diploma, certificate, or other formal award. In order to be considered a completer, the degree/award must actually be conferred.

**Declared** A student pursuing a specific post-secondary certificate or degree.

**FY** Fiscal Year (October 1—September 30)

**GED** General Education Development

**Headcount** The count of students enrolled in a given period of time (e.g. semester, annual, etc.). This can be either duplicated or unduplicated counts.

**HS** High School

**Individuals not joined** Apprenticeship students not sponsored by Guam Contractor's Association, Guam Hotel and Restaurant Association, or the Department of Administration

**Journeyworkers Certificate** Programs approved and registered with the Bureau of Apprenticeship & Training, United States Department of Labor.

**ODS** The Operational Data Store is the college's institution-wide information reporting system within the Banner system.

**Other programs** For purposes of this publication, other programs include undeclared students, and students seeking a Journeyworkers Certificate or an Adult High School diploma.

**TPS** School of Trades and Professional Services

**TSS** School of Technology and Student Services

**Undeclared** A student taking courses who has not formally identified a particular degree, certificate or diploma program.

**Unduplicated Enrollment** Refers to students enrolled for credit with each student counted only once during the reporting period (e.g. semester, annual, etc.), regardless of when the student enrolled.

Unknown (gender) Gender not indicated in student information form.

#### GCC Fact Book 2008

### AIE

Richard P. Quiambao, GCC's Institutional Researcher, served as the primary compiler of this Fact Book. Acknowledgment is also given to Patrick L. Clymer, GCC Registrar and the various offices on campus which provided data for this report. Additionally, administrative assistance was provided by AIE staff Priscilla Johns and Vangie Aguon.

AIE would like to thank Casey Ksau (GCC Visual Communications and Marketing student) for this report's cover design and the Instructional Technology Center (ITC) for help with the design layout and graphics.

© 2008 Guam Community College

